

Note:

This plan is provided to show locations of typical conditions only as a frame of reference. Pleasecontact Green Roof Solutions if you have any questions regarding project specific details.

Green Roof Plan

Scale: 1/4" = 1'-0"



⊙ 3126 W Lake Ave, Glenview, IL 60026

866.675.9963 847.297.7963

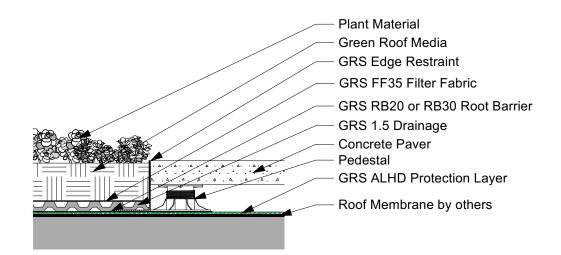
⊗ www.greenroofsolutions.com

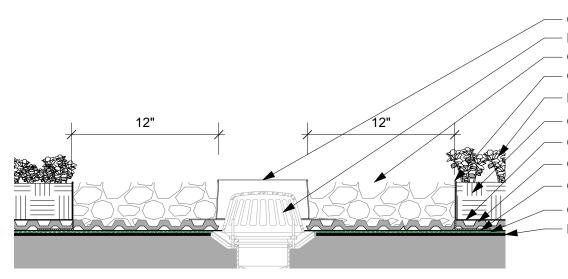


Typical Green Roof Details

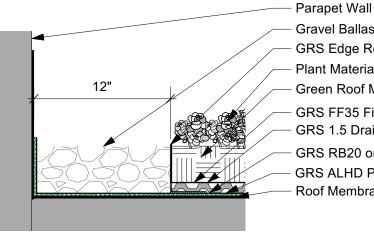


Date: 12/13/2022





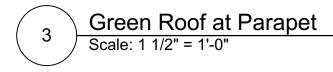
Green Roof at Roof Drain 2 Scale: 1 1/2" = 1'-0"

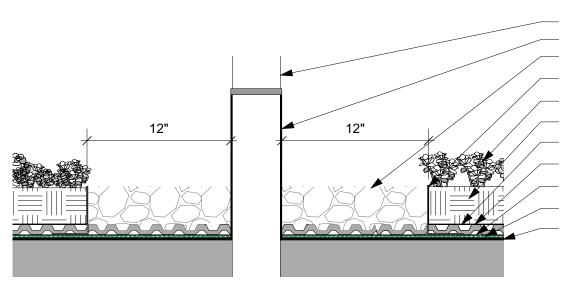


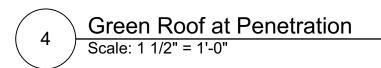
Green Roof at Pavers

Scale: 1 1/2" = 1'-0"

Gravel Ballast **GRS Edge Restraint** Plant Material Green Roof Media **GRS FF35 Filter Fabric** GRS 1.5 Drainage GRS RB20 or RB30 Root Barrier **GRS ALHD Protection Layer** Roof Membrane by others









• 3126 W Lake Ave, Glenview, IL 60026

- 866.675.9963 847.297.7963
- ⊗ www.greenroofsolutions.com



Typical Green Roof Details

GRS Drain Inspection Chamber Roof Drain **Gravel Ballast GRS Edge Restraint Plant Material** Green Roof Media GRS FF35 Filter Fabric GRS 1.5 Drainage GRS RB20 or RB30 Root Barrier GRS ALHD Protection Layer Roof Membrane by others

Typical Roof Penetration Flashing Gravel Ballast **GRS Edge Restraint** Plant Material Green Roof Media GRS FF35 Filter Fabric GRS 1.5 Drainage GRS RB20 or RB30 Root Barrier GRS ALHD Protection Layer Roof Membrane by others





Date: 12/13/2022